

lalmatia ACADEMIA

Class: Play Group Subject: Math

Lesson Plan for the Month of July 2023-24

Date	Topic/Exercise	Work forecast	Home Work
Day 01	1)Introduction and conversation	1)Introductory Class.Teacher will welcome the new students and individually ask about themselves.Then teacher will show videos of rhymes and number songs from YouTube.	
	2)Rhymes	2)1, 2,3,4,5 once I caught a fish alive. one, two buckle my shoe.	
Day 02	1)Introduction and conversation 2)Rhymes	Introductory Class. Conversation with the students. Then teacher will show videos of Rhymes and number songs from You Tube and ask them few things about themselves.	
		2) 1, 2,3,4,5 once I caught a fish alive. One, two buckle my shoe.	
Day 03	1)Introduction and conversation 2)Rhymes	1)Introductory class.Conversation with the students. For Example :(Name of Parts of the body, Name of few Fruits and Vegetables or animals) by using screen share. 2) Teacher will show the rhymes with action.	
Day 04	1)Introduction and conversation 2)Rhymes	1) Conversation with the students. Teacher will ask their names and ask them how many hands, ears, eyes, nose do we have? Then teacher will show a video of a moral story from YouTube. 2) Teacher will show the rhymes with action.	
Day 05	1)Introduction and conversation 2)Rhymes	1)Conversation with the students. Teacher will show different types of shapes by sharing screen and shapes related song will be shown also. 2) Teacher will show the rhymes with action	
Teacher's Comment			

Date	Topic/Exercise	Work forecast	Home
			Work

Day 6	1)Introduction and conversation 2)Rhymes	1) Conversation with the students. Teacher will show the different types of pattern by sharing screenand related video to the students. 2) Teacher will show the rhymes with action.	
Day 7	1)Introduction and conversation 2)Rhymes	Conversation with the students.Individually teacher will ask few questions. For Example: (what is your name? Which colour do you like most? What is your favourite food? e.t.c. Then teacher will show videos of rhymes from YouTube.	

Date	Topic/Exercise	Work forecast	Home Work
Day 8	1)Recognize 2)Write	1) First general conversation with the students. Teacher will show the numbers (1 to 5) from the flash cards and number song will be displayed. Teacher will show how to write pattern. (Dot, standing stick, sliding stick left and right, sleeping stick)	
Day 9	1)Recognize 2)Write	1) First general conversation with the students. Teacher will show the numbers (1to 5) from the flash cards and number song will be displayed. Teacher will show how to write pattern. (Dot, standing stick, sliding stick left and right, sleeping stick)	
Day 10	1)Recognize 2)Write	.1) First general conversation with the students. Teacher will show the numbers (1to 5) from the flash cards and number song will be displayed. 2) Teacher will show how to write pattern (circle, half circle left and right, half circle up and down)	A workshe et will be given on patterns
Teacher's Comment			
Day 11	1)Recognize 2)Write	1) First general conversation with the students. Teacher will show the numbers (1to 5) from the flash cards and number song will be displayed. 2) Teacher will show how to write pattern (circle, half circle left and right, half circle up and down	

Date	Topic/Exerci se	Work forecast	Home Work
Day 12	1)Recognize 2)Write	1) Conversation with the students. 2) Show the numbers (1to 5) from the flash cards and show all the patterns. 3) Numbers recognize(1 to 5) or ally and show them how to write numbers in the copy and book.	
Teacher's Comment			


Lesson Plan for the Month of August 2023-24


Day 13	1)Recognize	1) Conversation with the students.	
	2)Write	2) Show the numbers (1to 5) from the flash	
		cards and show all the patterns.	
		3) Teacher will show them how to write	
		number "1" over the dots with pattern in the	
		book.	
		4) Teacher will say them short number	
		rhymes(A straight line one it is fun.)	
Day 14	1)Recognize	1) Conversation with the students.	
	2)Write	2)Show the numbers (1to 5) from the flash	
		cards and show all the patterns.	
		3) Teacher will show them how to write	
		number "1" over the dots with pattern in the	
		copy.	
		4) Teacher will say them short number	
		rhymes(A straight line one it is fun.	
Day 15		1)Conversation with the students.	A work sheet
	1)Recognize	2)Show the numbers (1to 5) from the flash	will be given on
	2)Write	cards and show all the patterns.	number 1over
	,	3) Teacher will show them how to write	the dots
		number "1" over the dots with pattern in the	
		copy.	
		4) Teacher will say them short number	
		rhymes(A straight line one it is fun.	
Day 16	1)Recognize	1) Conversation with the students.	
	2)Write	2) Show the numbers (1to 5) from the flash	
		cards and show all the patterns.	
		3)Teacher will show them how to write	
		number "1" with one dot in the copy.	
		4) Teacher will say them short number	
		rhymes(A straight line one it is fun)	
Day 17	1)Recognize	1)Conversation with the students.	A copy will be
	2)Write	2) Show the numbers (1to 5) from the flash	given on
		cards and show all the patterns.	number1 with
		3)Teacher will say short number rhymes(A	over dots(1st 3
		straight line one it is fun)	lines and one
		4) Teacher will show them how to write	dot(last 2 lines)
		number"1"with one dot in the book.	
Teacher's			
Comment			


Date	Topic/Exercise	Work forecast	Home work
Day 18	1)Recognize 2)Write	1) Conversation with the students. 2) Show the numbers (1 to 5) from the flash cards and show all the patterns. 3) Teacher will say short number rhymes(around and back on the railway track, makes two two) 4) Teacher will show them how to write number "2" over the dots with pattern in the book.	
Day 19	1)Recognize 2)Write	1) Conversation with the students. 2) Show the numbers (1to 5) from the flash cards and show all the patterns. 3) Teacher will say short number rhymes(around and back on the railway track, makes two two two) 4) Teacher will show them how to write number "2" over the dots with pattern in the copy.	
Day 20	1)Recognize 2)Write	1) Conversation with the students. 2) Show the numbers (1 to 5) from the flash cards and show all the patterns. 3) Teacher will say short number rhymes(around and back on the railway track, makes two two two) 4) Teacher will show them how to write number "2" over the dots with pattern in the copy.	A work sheet will be given on number 2 over the dots
Day 21	1)Recognize 2)Write	1) Conversation with the students. 2) Show the numbers (1 to 5) from the flash cards and show all the patterns. 3) Teacher will say short number rhymes(around and back on the railway track, makes two two two) 4) Teacher will show them how to write number "2" with one dot in the copy.	
Day 22	1)Recognize 2)Write	1) Conversation with the students. 2) Show the numbers (1 to 5) from the flash cards and show all the patterns. 3)) Teacher will say short number rhymes(around and back on the railway track, makes two two two) 4) Teacher will show them how to write number "2" with one dot in the book.	A copy will be given on number '2' with over dots(1st 3 lines and one dot(last 2 lines)
Teacher's Comment			


Date	Topic/Exercise	Work forecast	Homework
Day 23	1)Recognize 2)Write	1) Conversation with the students. 2)Show the numbers (1to 5) from the flash cards and show all the patterns. 3) Teacher will say them short number rhymes (Around the tree and around the tree. This is the way you make a three) 4)Teacher will show them how to write number "3" over the dots in the book.	
Day 24	1)Recognize 2)Write	 Conversation with the students. Recognize the numbers (1to5) with the flash card games. Teacher will say them short number rhymes (Around the tree and around the tree. This is the way you make a three. Teacher will show them how to write number "3" over the dots in the copy. 	
Day 25	1)Recognize 2)Write	 Conversation with the students. Recognize the numbers (1to5) with the flash card games. Teacher will say them short number rhymes (Around the tree and around the tree. This is the way you make a three. Teacher will show them how to write number "3" with one dot in the copy. 	A copy will be given on number '3' with over dots(1st 3 lines and one dot(last 2 lines
Teacher's Comment			
Day 26	1)Recognize 2)Write	 Conversation with the students. Recognize the numbers (1to5) with the flash card games. Teacher will say them short number rhymes (Down and across and down some more. This is the way make our four) Teacher will show them how to write number "4" over the dots in the books. 	
Day 27	1)Recognize 2)Write	1)Conversation with the students. 2)Recognize the numbers (1to5) with the flash card games.	

Day 28	1)Recognize 2)Write	3) Teacher will say them short number rhymes (Down and across and down some more. This is the way make our four) 4) Teacher will show them how to write number "4" over the dots in the copy 1) Conversation with the students. 2) Recognize the numbers (1to5) with the flash card games. 3) Teacher will say them short number rhymes (Down and across and down some more. This is the way make our four) 4) Teacher will show them how to write number "4" over the dots in the copy	A worksheet will be given on number 4 over the dots
Day 29	1)Recognize 2)Write	1) Conversation with the students. 2) Recognize the numbers (1to5) with the flash card games. 3) Teacher will say them short number rhymes (Down and across and down some more. This is the way make our four) 4) Teacher will show them how to write number "4" with one dots in the copy	
Day 30		1)Recognize 2)Write	A copy will be given on number 4_' with over dots(1st 3 lines and one dot(last 2 lines









	· · · · · · · · · · · · · · · · · · ·	•
Teachers		
comment		
Day 31		
Day 31	1)Pogognizo	
	1)Recognize 2)Write	
	2) write	
1		I

Day 32		
	1)Recognize	1
	1)Recognize 2)Write	s
		t
		A
		s
		S
		e s
		S
		m
		e
		n
		t
		(
		0
		r
		a
)

Lesson Plan for the Month of september 2023-24

Day 33	1)Recognize		
	2)Write	1	
		s	
		t	
		A	
		S	
		S	
		e	
		S	
		S	
		m	
		e	
		n	
		t	
		(
		0	
		r	
		a	
		1	
)	
Day 34	1)Recognize		
	2)Write	1	

	S
	t
	A
	S
	S
	e
	s s
	m
	e
	n
	t
	0
	r
	a
	1
)
Teacher	
comment	

Date	Topic/Exercise	Work forecast	Homework
Day 35	1)Recognize 2)Write	 Conversation with the students. Recognize the numbers (1to5) with the flash card games. Teacher will say them short number rhymes (With a straight neck and a round tummy, with his hat on, five sure looks funny). Teacher will show them how to write number "5" over the dots in the books. 	
Day 36	1)Recognize 2)Write	 Conversation with the students. Recognize the numbers (1to5) with the flash card games. Teacher will say them short number rhymes (With a straight 	

		neck and a round tummy,with his hat on, five sure looks funny). 4) Teacher will show them how to write number "5" over the dots in the copy.	
Day 37	1)Recognize 2)Write	 Conversation with the students. Recognize the numbers (1to5) with the flash card games. Teacher will say them short number rhymes (With a straight neck and a round tummy,with his hat on, five sure looks funny). Teacher will show them how to write number "5" over the dots in the copy. 	A worksheet will be given on number 5 over the dots
Day 38	1)Recognize 2)Write	 Conversation with the students. Recognize the numbers (1to5) with the flash card games. Teacher will say them short number rhymes (With a straight neck and a round tummy,with his hat on, five sure looks funny). Teacher will show them how to write numbers 5 with one dot in the copy 	
Day39	1)Recognize 2)Write	 Conversation with the students. Recognize the numbers (1to5) with the flash card games. Teacher will say them short number rhymes (With a straight neck and a round tummy,with his hat on, five sure looks funny). Teacher will show them how to write number 5 with one dot in the book. 	A copy will be given on number 5' with over dots(1st 3 lines and one dot(last 2 lines
Teacher's Comment		1	

Date	Topic/Exercise	Work forecast	Homework
Day-40	1)Recognize 2)Write	 Conversation with the students. Recognize the numbers (1to5) with the flash card games. Teacher will show them how to write numbers 1 to 5 over the dots in the book. 	
Day 41	1)Recognize 2)Write	 Conversation with the students. Recognize the numbers (1to5) with the flash card games. Teacher will show them how to write numbers 1 to 5 over the dots in the copy. 	
Day 42	1)Recognize 2)Write	 Conversation with the students. Recognize the numbers (1to5) with the flash card games. Teacher will show them how to write numbers 1 to 5 over the dots in the copy. 	A worksheet will be given on number1 to 5 over the dots _
Day 43	1)Recognize 2)Write	 Conversation with the students. Recognize the numbers (1to5) with the flash card games. Teacher will show them how to write numbers 1 to 5 with one dot in the copy. 	
Day 44	1)Recognize 2)Write	 Conversation with the students. Recognize the numbers (1to5) with the flash card games. Teacher will show them how to write numbers 1 to 5 with one dot in the book. 	A copy will be given on numbers 1 to 5' with over dots(1st 3 lines and one dot(last 2 lines

Teacher's Comment		

Date	Topic/Exercise	Work forecast	Homework
Day 45	1)Recognize 2)Write	Missing number (1 to 5) over the dots in the copy.	
Day 46	1)Recognize 2)Write	Missing number (1 to 5) with one dot in the copy.	
Day 47	1)Recognize 2)Write	Missing number (1 to 5) with one dot in the book.	A copy will be given on missing numbers(1 to 5)
Day 48	1)Recognize 2)Write	Match and join (1 to 5) by using share screen or white board	
Day 49	1)Recognize 2)Write	Count and write the numbers.	A work sheet will be given on match and join 1 to 5
Teachers comment			
Day 50	1)Recognize 2)Write	Mid term Oral (rhymes)	
		•	!

Date Topic/Exercise	Work forecast	Homework
---------------------	---------------	----------

Day 51	1)Recognize 2)Write	Mid Term Numbers(1-5)	
Day 52	1)Recognize 2)Write	Mid Term Match and join (1-5)	
Day 53	1)Recognize 2)Write	Mid Term Missing Numbers (1-5)	
Day 54	1)Recognize 2)Write	Mid Term Conversation Numbers counting with pictures.	
Teacher's Comment			

Lesson Plan for the Month of October 2023-24

Date	Topic/Exercise	Work forecast	Homework
Day 55	1)Recognize 2)Write	 Conversation with the students. Recognize the numbers (1to 6) with the flash card games. Teacher will say them short number rhymes (Down to a loop,the six rolls à hoop) Teacher will show them how to write number "6" over the dots in the books. 	
Day 56	1)Recognize 2)Write	 Conversation with the students. Recognize the numbers (1to 6) with the flash card games. Teacher will say them short number rhymes (Down to a loop,the six rolls à hoop) Teacher will show them how to write number "6" over the dots in the copy. 	
Day 57	1)Recognize 2)Write	 Conversation with the students. Recognize the numbers (1 to 6) with the flash card games. 	A Worksheet will be given on

		 3) Teacher will say them short number rhymes (Down to a loop, the six rolls à hoop) 4) Teacher will show them how to write number "6" over the dots in the copy. 	number 6 over the dots
Day 58	1)Recognize 2)Write	 Conversation with the students. Recognize the numbers (1 to 6) with the flash card games. Teacher will say them short number rhymes (Down to a loop, the six rolls à hoop) Teacher will show them how to write number "6" with one dote in the copy. 	
Day 59	1)Recognize 2)Write	 Conversation with the students. Recognize the numbers (1to6) with the flash card games. Teacher will say them short number rhymes (Down to a loop, the six rolls à hoop) Teacher will show them how to write number 6 with one dot in the book. 	A copy will be given on numbers 6' with over dots(1st 3 lines and one dot(last 2 lines
Teacher's Comment			

Date	Topic/Exercise	Work forecast	Homework
Day 60	1)Recognize 2)Write	 Conversation with the students. Recognize the numbers (1to7) with the flash card games. Teacher will say them short number rhymes (Across the sky and down from heaven. This is the way you make us seven) Teacher will show them how to write number "7" over the dots in the book. 	

Day 61	1)Recognize 2)Write	 Conversation with the students. Recognize the numbers (1to7) with the flash card games. Teacher will say them short number rhymes (Across the sky and down from heaven. This is the way you make us seven) Teacher will show them how to write number 7 over the dots in the copy. 	
Day 62	1)Recognize 2)Write	 Conversation with the students. Recognize the numbers (1to7) with the flash card games. Teacher will say them short number rhymes (Across the sky and down from heaven. This is the way you make us seven) Teacher will show them how to write number 7 over the dots in the copy. 	A Worksheet will be given on number 7 over the dots
Day 63	1)Recognize 2)Write	 Conversation with the students. Recognize the numbers (1to7) with the flash card games. Teacher will say them short number rhymes (Across the sky and down from heaven. This is the way you make us seven) Teacher will show them how to write number 7 with one dot in the copy. 	
Day 64	1)Recognize 2)Write	1) Conversation with the students. 2) Recognize the numbers (1to7) with the flash card games. 3) Teacher will say them short number rhymes (Across the sky and down from heaven. This is the way you make us seven)	A copy will be given on numbers 7 with over dots(1st 3 lines and one dot(last 2 lines

	4) Teacher will show them how to write number 7 with one dot in the book.	
Teacher's Comment		

Date	Topic/Exercise	Work forecast	Homework
Day 65	1)Recognize 2)Write	 Conversation with the students. Recognize the numbers (1to8) with the flash card games. Teacher will say them short number rhymes(Make an S and do not wait. climb back up to make an eight) Teacher will show them how to write number "8" over the dots in the book. 	
Day 66	1)Recognize 2)Write	 Conversation with the students. Recognize the numbers (1to8) with the flash card games. Teacher will say them short number rhymes(Make an S and do not wait. climb back up to make an eight) Teacher will show them how to write number "8" over the dots in the copy. 	A worksheet will be given on number 8 over the dots
Day 67	1)Recognize 2)Write	 Conversation with the students. Recognize the numbers (1to8) with the flash card games. Teacher will say them short number rhymes(Make an S and do not wait. climb back up to make an eight) Teacher will show them how to write number "8" over the dots in the copy. 	
Day 68	1)Recognize 2)Write	1) Conversation with the students.	A copy will be given

Teacher's		 Recognize the numbers (1to8) with the flash card games. Teacher will say them short number rhymes(Make an S and do not wait. climb back up to make an eight) Teacher will show them how to write number "8" with one dot in the copy. 	on number 8 with over dots(1st 3 lines and one dot(last 2 lines
Comment			
Day 69	1)Recognize 2)Write	 Conversation with the students. Recognize the numbers (1to9) with the flash card games. Teacher will say them short number rhymes(A loop and a line makes a nine) Teacher will show them how to write number "9" over the dots in the book. 	

Date	Topic/Exercise	Work forecast	Homework
Day 70	1)Recognize 2)Write	 Conversation with the students. Recognize the numbers (1to9) with the flash card games. Teacher will say them short number rhymes(A loop and a line makes a nine) Teacher will show them how to write number "9" over the dots in the copy. 	
Day 71	1)Recognize 2)Write	 Conversation with the students. Recognize the numbers (1to9) with the flash card games. Teacher will say them short number rhymes(A loop and a line makes a nine) Teacher will show them how to write number "9" over the dots in the copy. 	A worksheet will be given on number 9 over the dots

Day 72	1)Recognize 2)Write	 Conversation with the students. Recognize the numbers (1to9) with the flash card games. Teacher will say them short number rhymes(A loop and a line makes a nine) Teacher will show them how to write number "9" with one dot in the copy. 	
Day 73	1)Recognize 2)Write	 Conversation with the students. Recognize the numbers (1to9) with the flash card games. Teacher will say them short number rhymes(A loop and a line makes a nine) Teacher will show them how to write number "9" with one dot in the book. 	A copy will be given on number 9 with over dots(1st 3 lines and one dot(last 2 lines
Teacher's			
Comment		1	
Day 74	1)Recognize 2)Write	2 nd Assessment Numbers 6 to 9	

Lesson Plan for the Month of November 2023-24

Date	Topic/Exercise	Work forecast	Homework
Day 75	1)Recognize	2 nd Assessment	

	2)Write	Missing numbers(6 to 9)	
Day 76	1)Recognize 2)Write	2 nd Assessment Match and join(6 to 9)	
Day 77	1)Recognize 2)Write	2 nd Assessment GK conversation	
Day 78	1)Recognize 2)Write	2 nd Assessment Rhymes	
Teacher's Comment			
Day 79	1)Recognize 2)Write	 Conversation with the students. Recognize the numbers (1to10) with the flash card games. Teacher will say them short number rhymes(number ten we have reached the end.) Teacher will show them how to write number 10 over the dots in the book. 	

Topic/Exercise	V	Vork forecast	Homework	
Day 80	1)Recognize 2)Write	1) Conversation with t 2) Recognize the number with the flash card g 3) Teacher will say the number rhymes(number rhymes(number reached the en 4) Teacher will show the write number 10 over the copy.	pers (1to10) games. m short mber ten we d.) nem how to	
Day 81	1)Recognize 2)Write	 Conversation with t Recognize the number with the flash card § Teacher will say the number rhymes(number reached the en 	oers (1to10) games. m short mber ten we	A worksheet will be given on number 10

		4) Teacher will show them how to write number 10 over the dots in the copy.	over the dots
Day 82	1)Recognize 2)Write	 Conversation with the students. Recognize the numbers (1to10) with the flash card games. Teacher will say them short number rhymes(number ten we have reached the end.) Teacher will show them how to write number "10" with one dot in the copy. 	
Day 83	1)Recognize 2)Write	 Conversation with the students. Recognize the numbers (1to10) with the flash card games. Teacher will say them short number rhymes(number ten we have reached the end.) Teacher will show them how to write number "10" with one dot in the book. 	A copy will be given on number 10 with over dots(1st 3 lines and one dot(last 2 lines
Teacher's Comment			
Day 84	1)Recognize 2)Write	 Conversation with the students. Recognize the numbers (1to10) with the flash card games. Teacher will show them how to write number (6 to 10)over the dots in the book. 	

Date	Topic/Exercise	Work forecast	Home work
Day 85)Recognize 2)Write	 Conversation with the students. Recognize the numbers (1to10) with the flash card games. Teacher will show them how to write number (6 to 10)over the dots in the copy. 	
Day 86	1)Recognize 2)Write	 Conversation with the students. Recognize the numbers (1to10) with the flash card games. Teacher will show them how to write number (6 to 10)over the dots in the copy. 	A worksheet will be given on number 6 to 10 over the dots

Date	Topic/Exercise	Work forecast	Homework
Day 87	1)Recognize 2)Write	 Conversation with the students. Recognize the numbers (1to10) with the flash card game Teacher will show them how to write number (6 to 10) with one dot in the copy. 	
Day 88	1)Recognize 2)Write	 Conversation with the students. Recognize the numbers (1to10) with the flash card games. Teacher will show them how to write number (6 to 10)with one dot in the book. 	A copy will be given on number6 to 10 with over dots(1st 3 lines and one dot(last 2 lines
Teacher's			•
Comment			

<u>l</u>	

Date	Topic/Exercise	Work forecast	Homework
Day 89	1)Recognize 2)Write	Missing number(6 to 10)over the dots in the book	
Day 90	1)Recognize 2)Write	Missing number(6 to 10)over the dots in the copy.	
Day 91	1)Recognize 2)Write	Missing number(6 to 10)with one dot in the copy.	A worksheet will be given on missing number
Day 92	1)Recognize 2)Write	Match and join (6 to 10)by using share screen or white board	
Day 93	1)Recognize 2)Write	Count and write the numbers	A Worksheet will be given on match and join
Teacher's Comment		•	•

Date	Topic/Exercise	Work forecast	Homework
Day 94	1)Recognize 2)Write	 Conversation with the students. Recognize the numbers (1to10) with the flash card games. Teacher will show them how to write number "1-10" over the dots in the book. 	
Day 95	1)Recognize 2)Write	 Conversation with the students. Recognize the numbers (1to10) with the flash card games. Teacher will show them how to write number "1-10" over the dots in the copy. 	
Day 96	1)Recognize 2)Write	 Conversation with the students. Recognize the numbers (1to10) with the flash card game Teacher will show them how to write number "1-10" over the dots in the copy. 	A worksheet will be given on number 1 to 10 over the dots

Lesson Plan for the Month of December 2023-24

Day 97	1)Recognize 2)Write	 Conversation with the students. Recognize the numbers (1to10) with the flash card games. Teacher will show them how to write number "1-10" with one dot in the copy. 	
Day 98	1)Recognize 2)Write	 Conversation with the students. Recognize the numbers (1to10) with the flash card games. Teacher will show them how to write number "1-10" with one dot in the book. 	A copy will be given on number1to 10 with over dots(1st 3 lines and one

		dot(last 2 lines
Teacher's		
Comment		

Date	Topic/Exercise	Work forecast	Homework
Day 99	1)Recognize 2)Write	Half Yearly Numbers 1 to 10	
Day 100	1)Recognize 2)Write	Half Yearly Missing Numbers(1 to 10)	
Day 101	1)Recognize 2)Write	Half Yearly Match and join (1 to 10)	
Day 102	1)Recognize 2)Write	Half Yearly Count and write the numbers	
Day 103	1)Recognize 2)Write	Half Yearly Rhymes	
Teachers comment			